

ESIC Medical College

& Post Graduate Institute of Medical Sciences & Research

RAJAJINAGAR, BANGALORE KARNATAKA

Dr. Imtihan Hussain MEDICAL SUPERINTENDENT

INTRODUCTION







- The ESI Scheme was inaugurated in Kanpur on 24th
 February 1952 (ESIC Day) by then Prime Minister Pandit
 Jawahar Lal Nehru based on the principle "pooling of risks
 and resources" and our first Prime Minister is the first
 honorary insured member of the scheme.
- ESIC joined hands in the battle of COVID-19 on 14th March
 2020 through upgrading the Heritage block of ESIC
 Hospital as COVID first respondent hospital

COVID-19 SERVICES



SCREENING OPD



Triage



SWAB COLLECTION

COVID-19 SERVICES



COVID WARD



COVID HDU



COVID

COVID-19 SERVICES



COVID
DIALYSIS UNIT



OT
















□ COVID First respondent Hospital:

- ☐ Since MARCH 14, 2020
- □ COVID Suspected Patients
- ☐ Sample collection: Throat Swab

Dedicated COVID Health Centre

(DCHC): 126 Beds + SARI 30 beds (5 VICU +5 ICU+ 20 O2 Beds)

- ☐ Letter Directorate of Health & Family Welfare Circular Dt:20.6.2020 & since JUNE 23
- □ COVID 126 beds include:
 - ☐ ICU Beds with Ventilator − 20
 - ☐ ICU Beds 30
 - ☐ HDU Beds -16
 - ☐ Isolation ward Beds 60





□Total Screened in Flu Clinic: 95,825

□ COVID in-patients: Patients

Covid First respondent hospital

14 Mar 2020 to 22 June 2020

□ Total Patients – 474

■ Dedicated COVID Health Centre (DCHC)

Since 23 Jun. 2020 till date

□ Total Patients – 1304 + Today's admission





- □Total Swab Collected: 8461
- Rapid Antigen testing since 30.7.2020 9205
- RT-PCR Testing since 31.8.2020 2,30,743
- Total Training Programs conducted: 82 (collaboration with RGUHS/ Art of Living/ Unnathi Foundation, COVID core group) Medical Officers, Specialists, Teaching Faculties, Para Medical Staff, Nursing Orderlies, Lab Technicians, House-keeping and Security Personnel's
- ☐ Total Positive Deliveries till date 205(LSCS-110, VAGINAL-95)
- ☐ Total Recovered & Discharged since DCHC: 984
- Health Care Providers tested +ve = 178







 COVID Vaccination services were inaugurated by Hon'ble Shri.Suresh Kumar, Minister of state for Primary & Secondary Education on 5th
 February 2021 and a

cumulative of vaccinated with COVIDSHIELD till date-

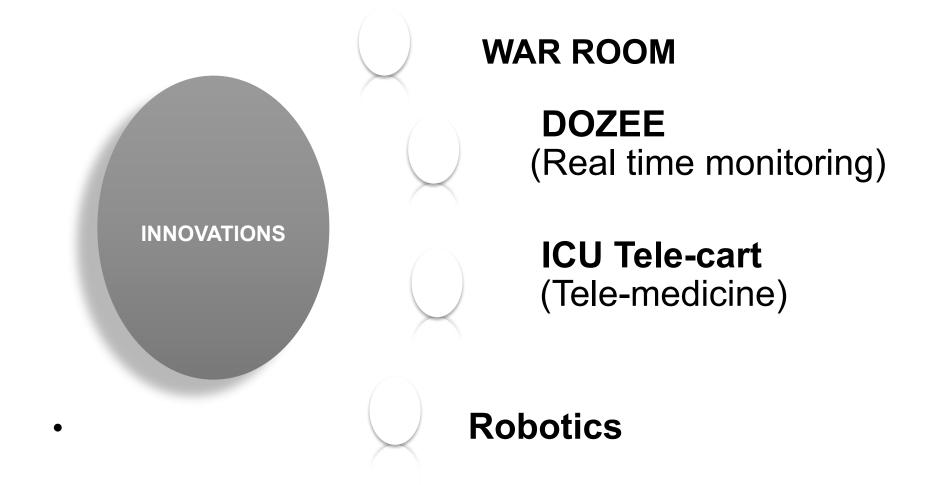



31,664

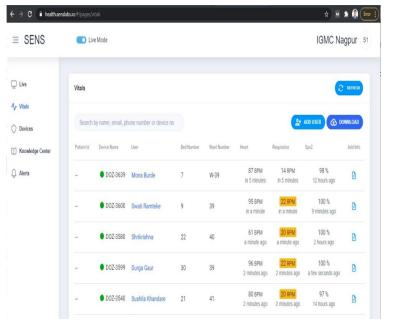


INNOVATION IN COVID CARE





















Non covid patient services provided during covid 19 pandemic

To limit the risk of transmission of coronavirus infection among patients and to healthcare workers following guidelines based on ESIC Hqrs and Ministry of Health and Family Welfare, Government of India was adopted

All the patients, staffs were requested to strictly adopt the procedures,

SCREENING OF PATIENTS BEFORE ENTRY

All patients are screened before they enter into the hospital



FLU Screening OPD

Started from March 28th 2020





General FLU Screening OPD

From March

28th to till date

Number of

patients

screened:

95,825 patients





Paediatric FLU Screening OPD

Started from 15 May

2020



OBG FLU Screening OPD



SCRENING

All Patients with symptoms of fever, cough, breathing

difficulty and travel history in last 14 days were sent

towards COVID19 OPD



HAND HYGIENE

Non covid services provided during covid 19 pandemic

 Patients with comorbidities were issued prescription drugs for a duration of 3months thus avoiding frequent visits to hospital




STATISTICS OF NON COVID OPD'S

TOTAL NON COVID OPD'S

MARCH 2020 - AUGUST 2021

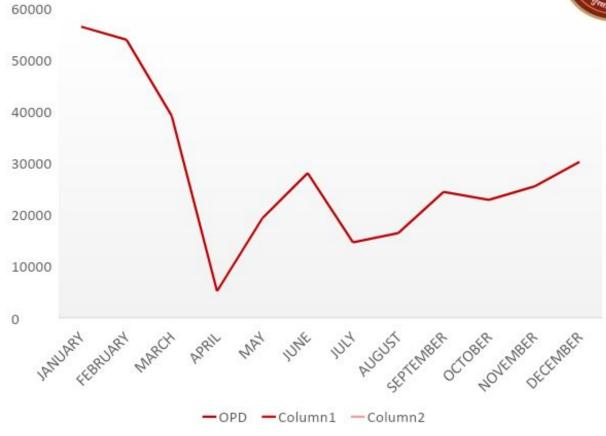
5,96,989



JANUARY 56,353 **FEBRUARY** 53,824 **MARCH** 39,069 5,164 **APRIL MAY** 19,274 28,016 JUNE **JULY** 14,606 **AUGUST** 16,403 24,378 **SEPTEMBER** 22,822 **OCTOBER** 25,419 **NOVEMBER DECEMBER** 30,164 **TOTAL** 3,36,197





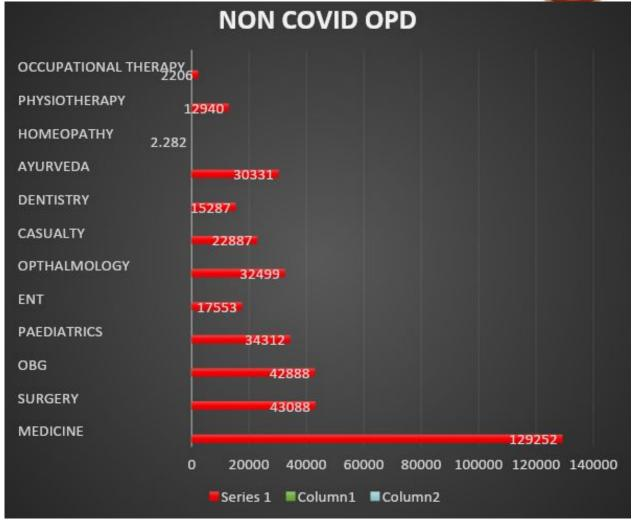




		50000
JANUARY	33,207	45000
FEBRUARY	36,453	40000
MARCH	43,382	35000
APRIL	25,296	30000
MAY	15,193	25000
JUNE	28,924	15000
JULY	38,634	10000
AUGUST	39,703	5000
TOTAL	2,60,792	O JANUARY FEBRUARY MARCH APRIL MAY JUNE JULY AUGUST
		-OPD -Column1 -Column2

DEPARTMENT	NON COVID OPD'S MAR 2020 TO Aug 2021
MEDICINE	1,29,252
SURGERY	43,088
OBG	42,888
PAEDIATRICS	34,312
ENT	17,553
OPTHALMOLOGY	32,499
CASUALTY	22887
DENTISTRY	15,287
AYURVEDA	30,331
HOMEOPATHY	2.282
PHYSIOTHERAPY	12,940
OCCUPATIONAL THERAPY	2,206





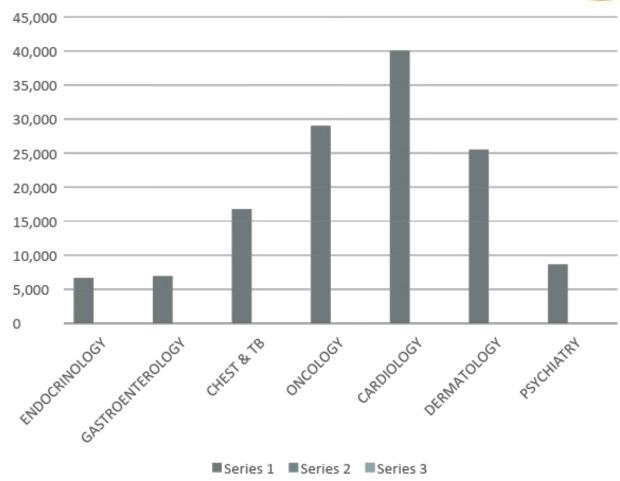


NON COVID OPD

DEPARTMENT	MARCH 2020 TO Aug 2021
ENDOCRINOLOGY	6,683
GASTROENTEROLOGY	6,956
CHEST & TB	16,792
ONCOLOGY	20.042
	29,042
CARDIOLOGY	40,075

PSYCHIATRY

8,665



Immunization services (UIP) provided during covid pandemic

January – 3,707

December 2020

January-August 6,827

2021

Total 10,534





DIALYSIS SERVICES PROVIDED DURING COVID PANDEMIC

DIALYSIS UNIT

Prophroplus

dialysis made easy

ESIC

MARCH 2020 - AUGUST 2021

20,531





DEPARTMENT MARCH -

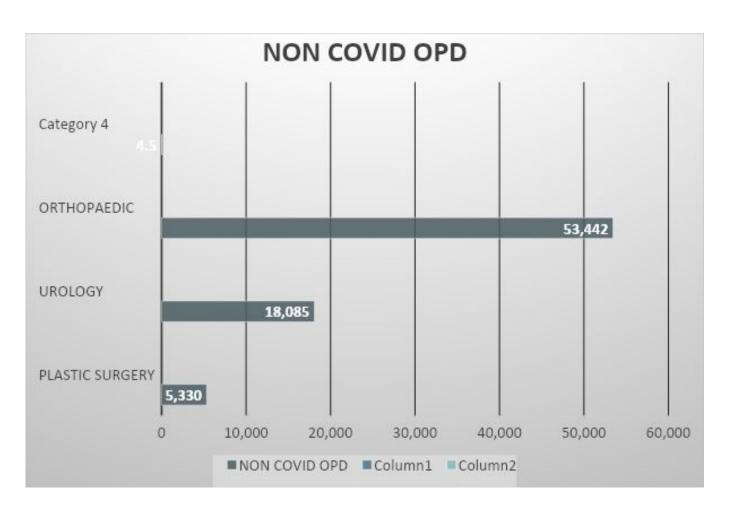
NOVEMBER

2020

PLASTIC 5,330 SURGERY

UROLOGY 18,085

ORTHOPAEDIC 53,442



NON COVID INPATIENT ADMISSION DURING PANDEMIC(2020)



March 2.7	'48
-----------	------------

April 1,273

May 1,821

June 1,596

July 1,365

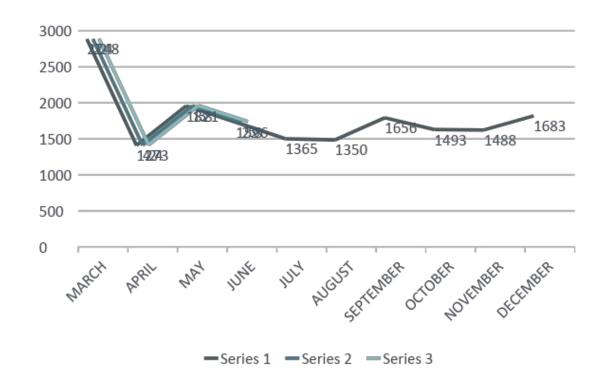
August 1,350

September 1,656

October 1,493

November 1,488

December 1,683



Total Non –COVID admission from March 2020 to August 2021- 28,138

SURGERIES CONDUCTED: 2107

T 4 1 40 470

NON COVID INPATIENT ADMISSION DURING PANDEMIC(2021)

RESIDER SOCIETA

January 1,478

February 1,501

March 1,931

April 1,321

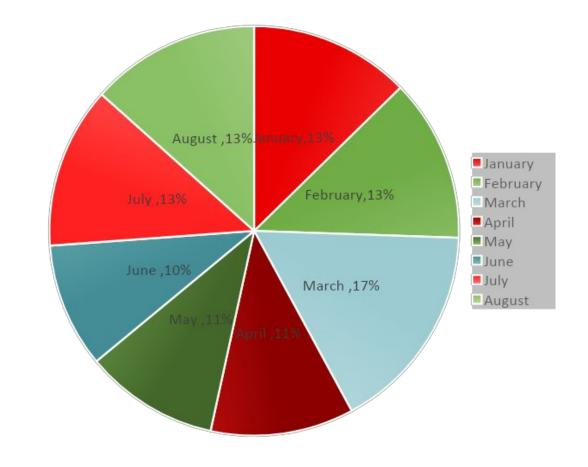
May 1,236

June 1,148

July 1,489

August 1,561

Total 11,665



NON COVID INPATIENT ADMISSION STATIST

ETHICS OF SOCIAL STREET, SOCIAL STRE

DEPARTMENT MARCH

2020 TO

August 2021

MEDICINE 4,153

CASUALTY 4358

SURGERY 2960

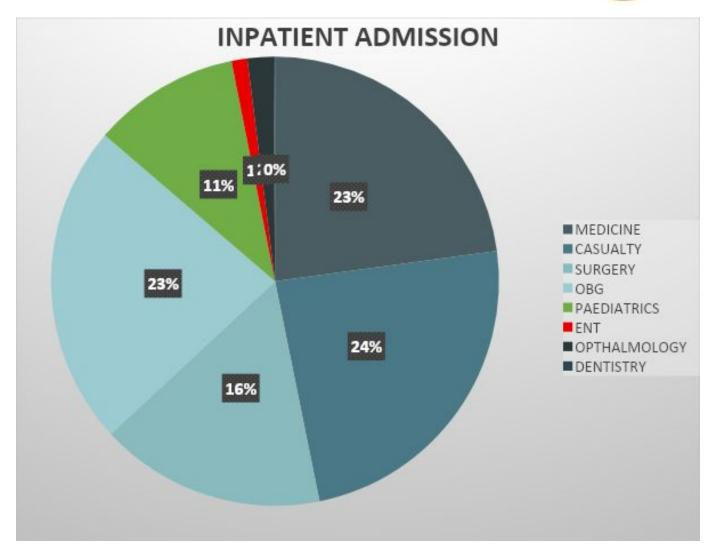
OBG 4213

PAEDIATRICS 1932

ENT 206

OPTHALMOLOGY 343

DENTISTRY 18



DEPARTMENT MAR 2020 TO AUG

2021



CHEST & TB	336
ONCOLOGY	6410

DERMATOLOGY 231

PSYCHIATRY 26

ICU 611

PICU 395

NICU 706

SICU 107

NEW BORN 3579

INPATIENT ADMISSION

